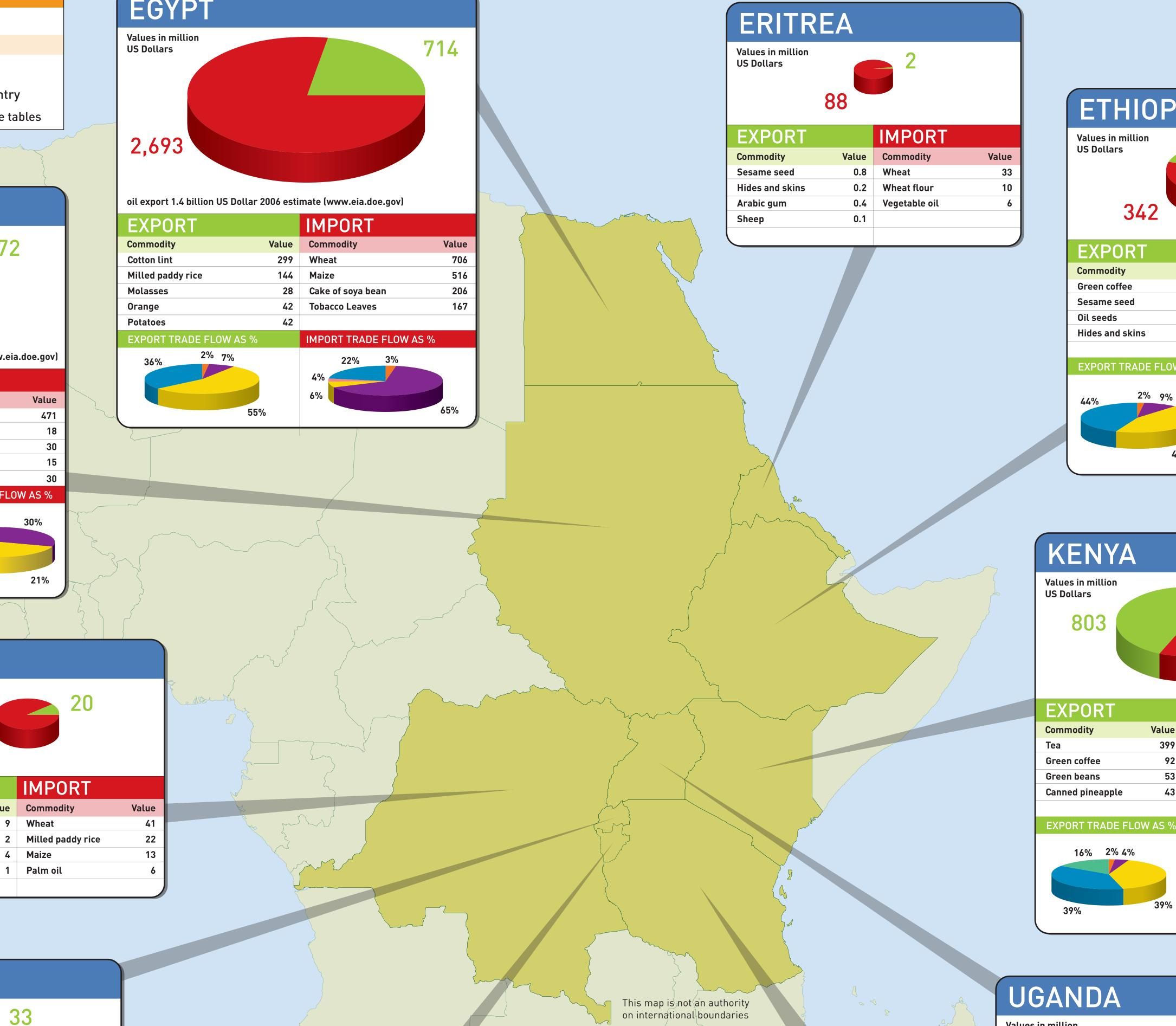
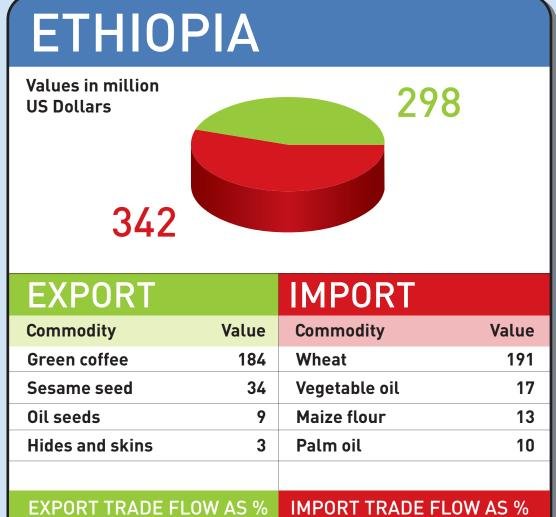
# AGRICULTURAL TRADE IN THE NILE COUNTRIES

### Export and Import of Agricultural Commodities (Average 2000-2004)

KEY		
Export	lmport	
TRADE FLOW	V	
Asia	Americas	📕 Australia
Europe	Africa	Nile Country
Only the mair	n commodities a	are listed in the tables
SUD	A N I	
Values in mill US Dollars	ion 42	372
oil export 4.8	billion US Dollar 20	06 estimate (www.eia.doe.gov)
EXPOR	Т	IMPORT

Values in million US Dollars			714
2 402			
2,693 oil export 1.4 billion US Do	ollar 2006 esti		
oil export 1.4 billion US Do	ollar 2006 estin Value	IMPORT	Value
oil export 1.4 billion US Do EXPORT Commodity			Value 706
oil export 1.4 billion US Do EXPORT Commodity Cotton lint	Value	IMPORT Commodity	
oil export 1.4 billion US Do EXPORT Commodity Cotton lint Milled paddy rice	Value 299	IMPORT Commodity Wheat	706
oil export 1.4 billion US Do	Value 299 144	IMPORT Commodity Wheat Maize	706 516
oil export 1.4 billion US Do EXPORT Commodity Cotton lint Milled paddy rice Molasses	Value 299 144 28	IMPORT Commodity Wheat Maize Cake of soya bean	706 516 206

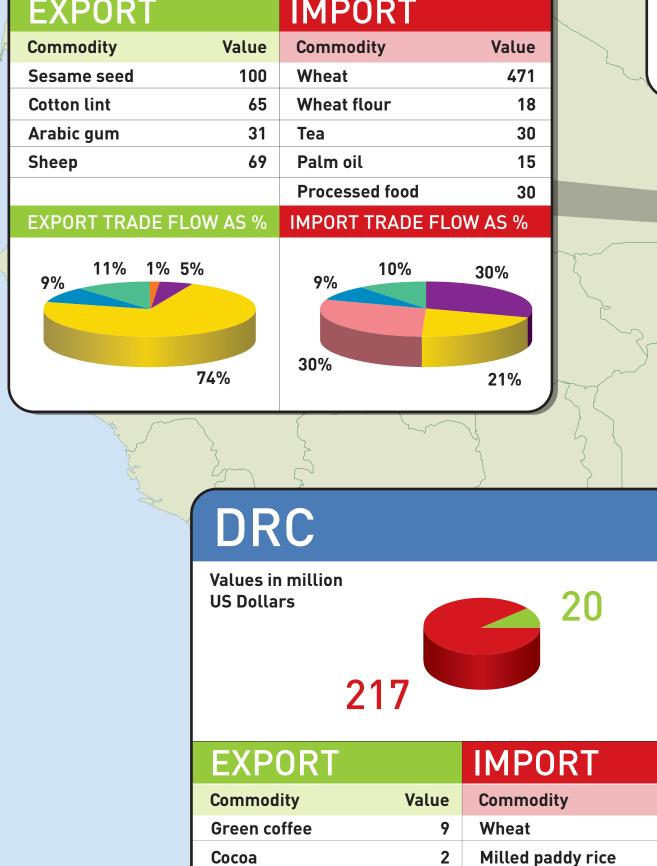




1%1%

58%

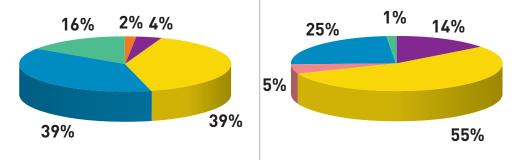
34%



408 IMPORT Value Commodity Value 399 Wheat 91 92 Maize flour 39 53 Palm oil 144 38 43 Refined sugar

45%

### **EXPORT TRADE FLOW AS %** IMPORT TRADE FLOW AS %





**Tobacco leaves** 

Natural rubber

RWANDA

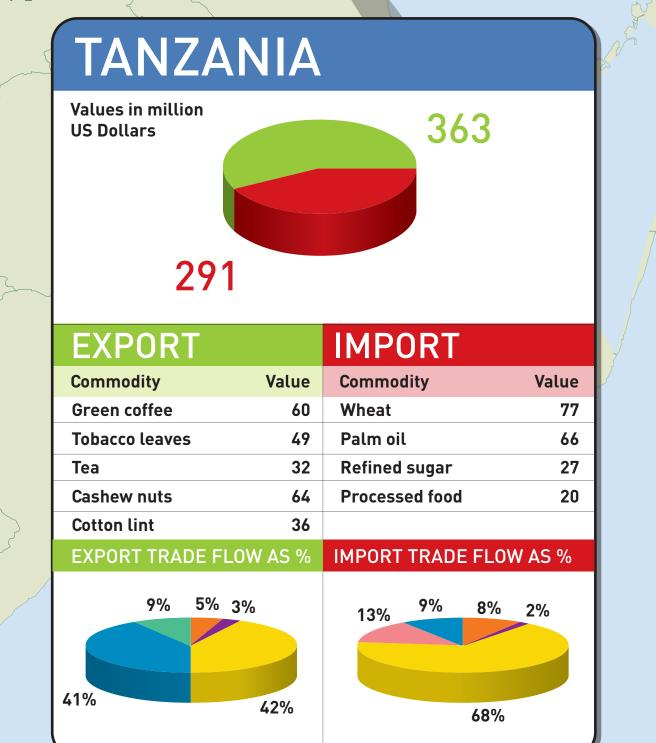
**94**%

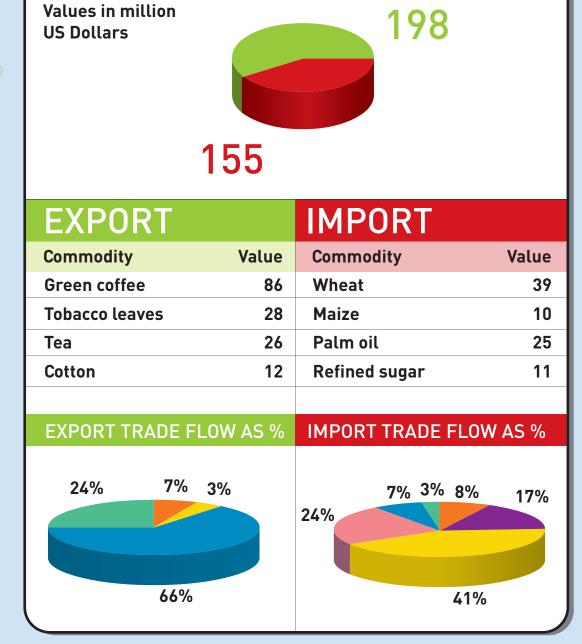
Values in million

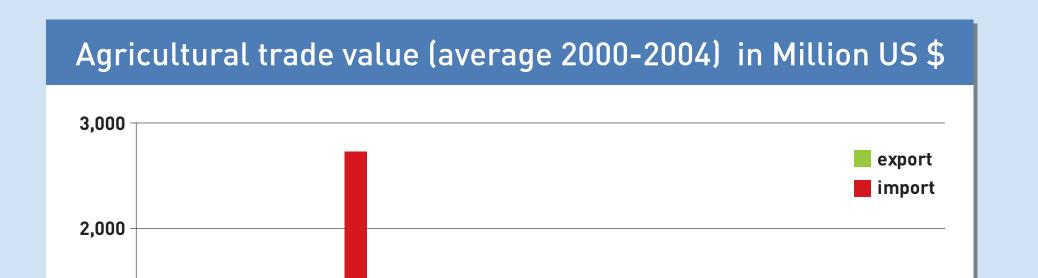
**US Dollars** 

EXPORT		IMPORT	
Commodity	Value	Commodity	Value
Green coffee	18	Barley	8
Теа	13	Wheat flour	4
Hides and skins	5	Maize flour	3
		Milled rice	3
EXPORT TRADE FLOW	N AS %	IMPORT TRADE FL	_OW AS %
2% 4%		54%	20%

Values in million US Dollars		28	2
	26		
EXPORT		IMPORT	
Commodity	Value	Commodity	Value
Green coffee	23	Barley	4
Теа	3	Wheat flour	2
Sugar	1	Maize flour	5
Tobacco leaves	1	Processed food	3
EXPORT TRADE F	_OW AS %	IMPORT TRADE FL	OW AS %
13% 1% <sup>3%</sup>			32%



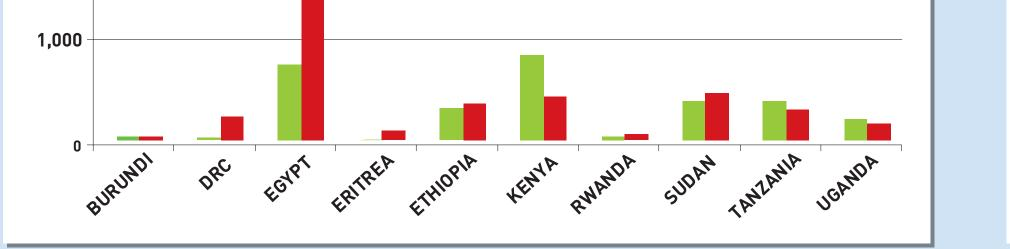


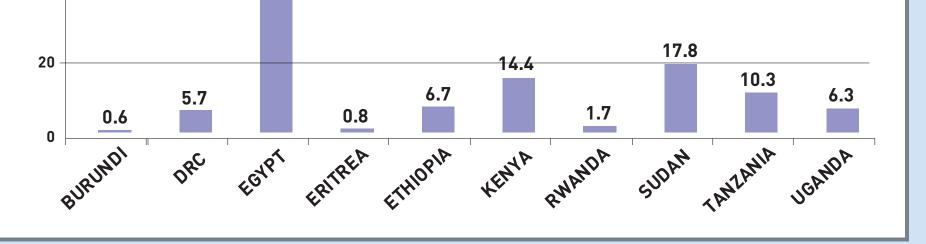


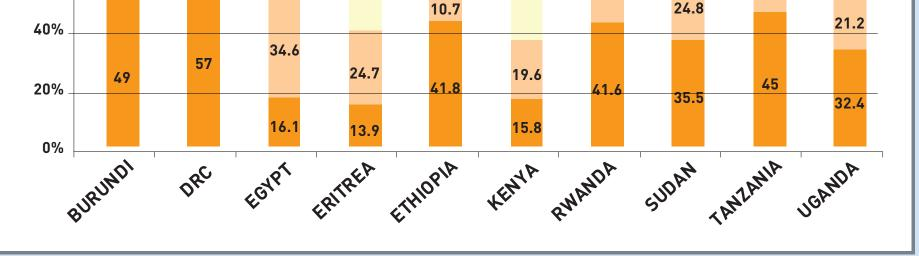












Source: The world Bank African Database, 2005

### Information Products for Nile Basin Water Resources Management GCP/INT/945/ITA Phone: (256) 414 321391 c/o FAO Representative Office in Uganda P.O.Box 521, Kampala, UGANDA infold faonile.org burundi d.r. congo egypt eritrea ethiopia kenya rwanda sudan tanzania uganda

The project is intended to strengthen the ability of the governments of the Nile Riparian States to take informed decisions on water resources policy and management matters regarding the common Nile resource. It includes a major capacity building component. The project is implemented under the umbrella of the Nile Basin Initiative.



## www.faonile.org

A project sponsored by the Government of Italy